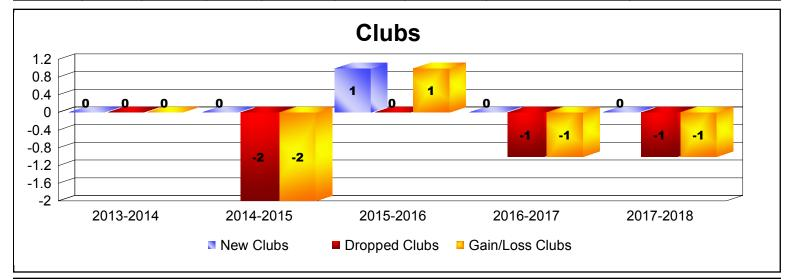
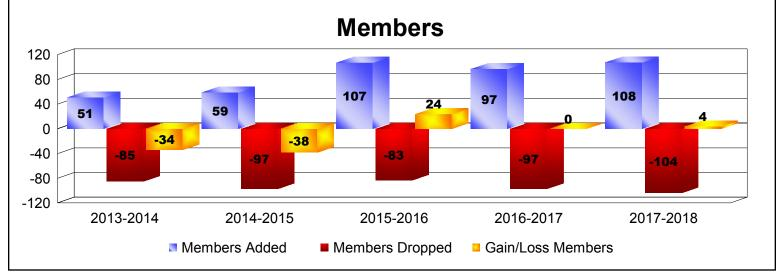
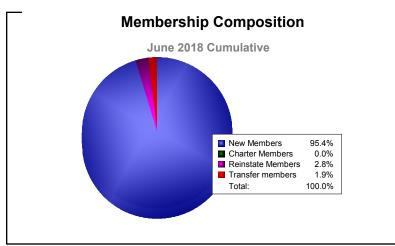
District 11 C2

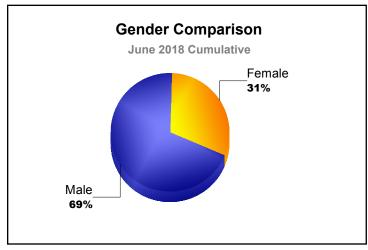
As of June 2018 Cumulative

Year	New Clubs	Dropped Clubs	Gain/ Loss Clubs	New Members	Charter Members	Reinstate Members	Transfer Members	Total Member Added	Total Members Dropped	Gain/ Loss Members
2013-2014	0	0	0	49	0	2	0	51	-85	-34
2014-2015	0	-2	-2	55	0	1	3	59	-97	-38
2015-2016	1	0	1	71	30	5	1	107	-83	24
2016-2017	0	-1	-1	89	2	1	5	97	-97	0
2017-2018	0	-1	-1	103	0	3	2	108	-104	4
Average	0	-1	-1	73	6	2	2	84	-93	-9









MBR0065 Page 1 of 1 8/27/2018 9:26:59AM